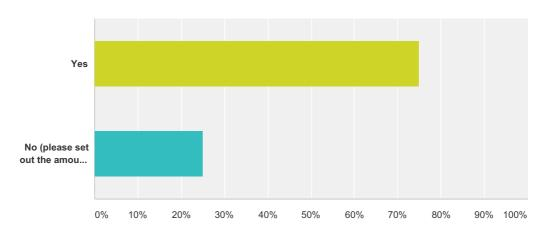
### Q1 Do you agree that we should plan for around 35 dwellings?

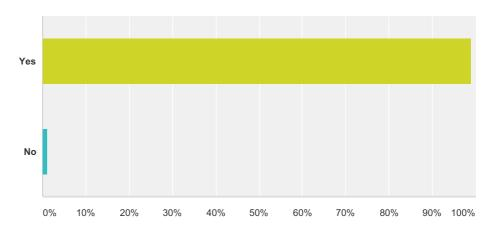
Answered: 284 Skipped: 4



Answer Choices	Responses	
Yes	75.00%	213
No (please set out the amount of new homes you would like to see)	25.00%	71
Total		284

# Q2 Do you agree that the Gladman proposal off Benefield Road and Old Dry Lane is not a suitable housing option for the reasons set out in the independent inspector's report?

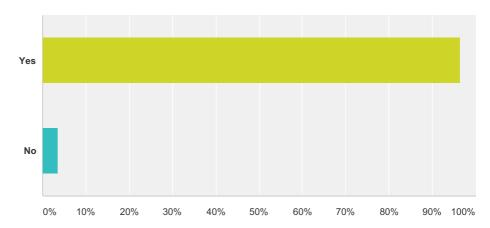
Answered: 285 Skipped: 3



Answer Choices	Responses	
Yes	98.95%	282
No	1.05%	3
Total		285

## Q3 Do you agree that a landscape buffer between the built-up area of the village and the bypass should be protected?

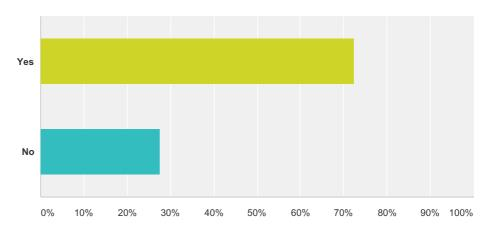
Answered: 284 Skipped: 4



Answer Choices	Responses	
Yes	96.48%	274
No	3.52%	10
Total		284

## Q4 Do you agree that the Brigstock Camp site is unsuitable for housing development?

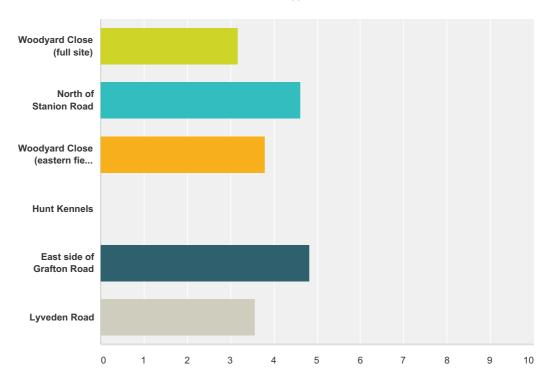
Answered: 282 Skipped: 6



Answer Choices	Responses	
Yes	72.34%	204
No	27.66%	78
Total		282

# Q5 We have put the five sites in order of preference according to the sustainability assessment. Please rank the sites yourself with 1 being your most preferred site.

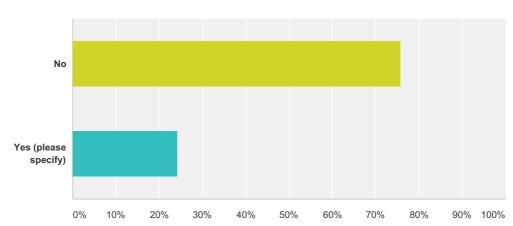
Answered: 273 Skipped: 15



	1	2	3	4	5	6	Total	Score
Woodyard Close (full site)	10.62%	9.16%	13.55%	20.51%	46.15%	0.00%		
	29	25	37	56	126	0	273	3.18
North of Stanion Road	33.70%	31.14%	10.99%	10.99%	13.19%	0.00%		
	92	85	30	30	36	0	273	4.61
Woodyard Close (eastern field only)	6.59%	15.38%	34.43%	39.56%	4.03%	0.00%		
	18	42	94	108	11	0	273	3.81
Hunt Kennels	0.00%	0.00%	0.00%	0.00%	0.00%	0.00%		
	0	0	0	0	0	0	0	0.00
East side of Grafton Road	39.93%	28.94%	12.45%	10.62%	8.06%	0.00%		
	109	79	34	29	22	0	273	4.82
Lyveden Road	9.16%	15.38%	28.57%	18.32%	28.57%	0.00%		
	25	42	78	50	78	0	273	3.58

### Q6 Are there any other sites which should be considered?

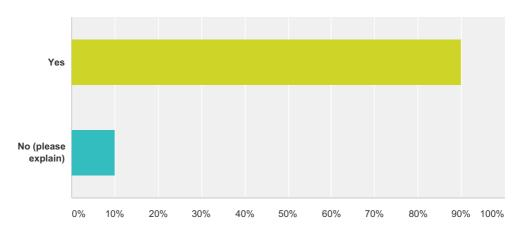




Answer Choices	Responses	
No	75.71%	212
Yes (please specify)	24.29%	68
Total		280

# Q7 Do you agree that the priority for new housing is small and medium sized dwellings (1-3 bedrooms) including homes designed for older people?





Answer Choices	Responses	
Yes	90.00%	252
No (please explain)	10.00%	28
Total		280

#### Q8 What is your name?

Answered: 265 Skipped: 23

#### Q9 What is your property number?

Answered: 263 Skipped: 25

#### Q10 What is your postcode?

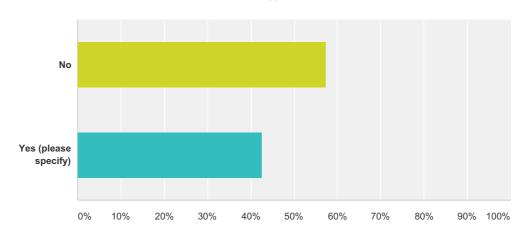
Answered: 270 Skipped: 18

### Q11 At what email address would you like to be contacted?

Answered: 212 Skipped: 76

#### Q12 Do you have any further comments?

Answered: 268 Skipped: 20



Answer Choices	Responses
No	<b>57.46%</b> 154
Yes (please specify)	<b>42.54%</b> 114
Total	268